

# **Wall Light**

# WLM43LED 43 Watt LED Wall Light











**Project Information** 

Catalog Number WLM43LED

**Job Name** 

**Fixture Type** 

Approved by











43 Watt LED Die Cast Wall Light

# **Lumens: 3909** Watts: 40.87 Lumens/Watt: 95.6

SPECIFICATIONS:

**CRI:** 82.5 **CCT:** 4536

**Lifespan:** 200,000+ hrs.<sup>1</sup>

# **Construction:**

Rugged Traditional aluminum die cast housing provides proven environmental protection for LED modules. Traditional fixture designs provide a familiar look and standard installation requirements. Retaining this look allows the ability to upgrade fixtures gradually, while retaining the same overall fixture appearance throughout a facility.

# **Glare Free:**

Positioning of the LED modules within the housing result in light directed to desired locations and eliminates offensive light.

Lens assembly is designed to provide high efficiency and to target the light where needed to satisfy outdoor lighting requirements.

Positioning of the LEDs (along with Patent Pending thermal management system) results in the light being directed to desired locations eliminating glare and offensive light.

# **Thermal Management:**

Atlas' Patent Pending exclusive Thermal Management System™ features a unique internal design that allows for lower operating temperatures which results in a brighter, whiter light, more stable color and longer LED and driver life.

# **Listings:**

Luminaire is certified to cUL and CSA Standards for Wet Locations Lighting Facts Certified

DesignLights Consortium qualified luminaire, eligible for rebates from DLC member utilities.

# **AC Input:**

120/208/240/277 V

# **Driver:**

Constant current, Class 2, 120-277 VAC, 50-60 Hz High Efficiency - min. 88% 0-10 V Dimming

# LEDs:

4500K CCT

Epoxy Guard™ protective conformal coated boards

Atlas LEDs provide higher lumen output, greater energy efficiency and more reliable fixture performance. They are tested and binned at 700mA which is the actual operating current used in Atlas LED luminaires, giving a better representation of actual performance.

# Warrantv:

Five-year limited warranty

Atlas LED luminaires have been tested by an independent laboratory in accordance with IESNA LM-79 & LM-80, and have received the Department of Energy "Lighting Facts" label.

Fixture retains the same knock-out sizes and positions as previous models, reducing wiring costs.

9.25 lbs.

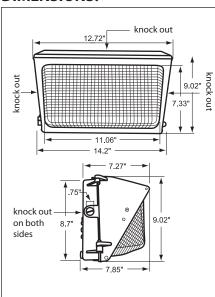
# **Photo Control:**

For factory installed 120V button photo control add suffix PC to part number.

# <sup>1</sup>LED Life Span Based Upon LM-80 Test Results

# **Patent Pending**

# **DIMENSIONS:**

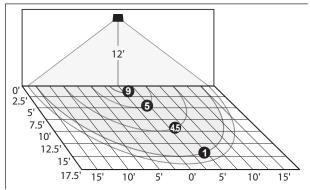


# ATLAS LIGHTING PRODUCTS, INC.

# **Wall Light**

WLM43LED 43 Watt LED Wall Light

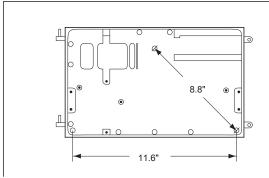
# **PHOTOMETRIC**

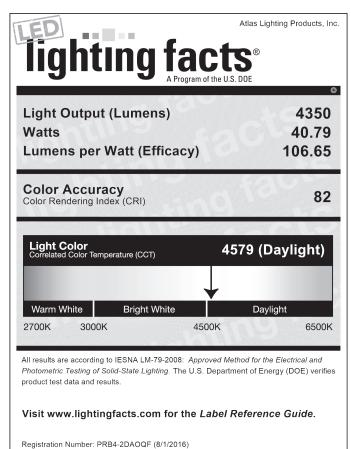


# **ENERGY SAVINGS**

[	LED		HID			
	WATTAGE	ANNUAL COST	SOURCE WATTAGE	TOTAL WATTAGE USED	ANNUAL COST	ANNUAL SAVINGS
	43	\$19	100	129	\$77	\$58
	43	\$19	150	185	\$100	\$81
	43	\$19	175	210	\$112	\$93

# **MOUNTING DETAIL**





Model Number: WLM43LED [Upgrade : 8/1/2016]

Type: Luminaire - Area/Roadway