#### **Low Voltage Boxes**





SBLV2G

#### **SB Low Voltage (LV) Data Rings**


New wire and rewire compatible. Adjustable rise is built in.

LV1G and LV2G data rings have

## How Smart? This SMART!

#### **All Smart Boxes:**

- Mount internally
- Are rewire capable
- Are new wire capable
- Are adjustable depth
- Include mounting screws already in position
- Have big cubic inches the biggest in the industry
- Are securely stud mounted in old or new work



## **Smart Box Originals**

Smart Boxes are designed 100% with the electrical installer in mind • All 6/32 device holes are tapped and threaded • All Smart Box products mount internally • Smart Box slips in & out like butter without damaging final wall surface for easy upgrades • All Smart Boxes function like 5 boxes in one.

SB1G



SB**22**+



SB2G



SB3G



SB4G



hinged conduit adapters (3/4" & 1").

# SBRND

**Round Box** 

An adjustable depth, new work, old work ceiling box.

Extra deep for mounting all smoke and carbon detectors.

50 lbs. Fixture Support.

## SBFAN

#### Fan box

Same features as SBRND with steel reinforcement.

Side beam mounted vs. bottom beam mounted.

Extra deep for paddle fan receivers that mount inside the box.

50 lbs. Fan Support.

75 lbs. Fixture Support.



Works well on exterior siding, shingles and brick.

Install in kitchen counter back splash.

### **SBMMW**

#### **Wall Divider**


Low Voltage / Line Voltage Barrier.

Wall Dividers fit all (2) – (6) gang MM Boxes (in multiple locations).




#### **NEW Multi Mount Device Boxes**

Removable nail tabs: designed to mount boxes on heavy duty metal studs • Removable interior mounting screws: creates more cubic inches in the box • Low voltage wall dividers: mix Cat5, RCA, line voltage wires in the same box • Built in wire clamps and  $\frac{1}{2}$ " KOs: accepts PVC and Blue Flex Tubing.



SBMMT5G

SBMMT6G



Phone: 631-589-3151

## www.smartboxinc.com



SB1G 18.5 cu in 9-#14

SB**22**+ 22.5 cu in 11 - #14 8-#12 10-#12

SB**2G** 38 cu in 19-#14 16-#12

SB3G 57 cu in 28-#14 25 - #12

SB**4G** 74 cu in 37 - #14 32-#12

SBMMT2G 37 cu in 18-#14

16-#12

91.5 cu in 45 - #14 40-#12

SBMMT5G SBMMT6G 110 cu in

55 - #14 48 - #12 SBHZ 22.5 cu in 11 - #14

10-#12

10-#12

SBFAN 24 cu in 12-#14

SBRND 24 cu in 12-#14 10-#12

**SBMMW Voltage Barrier** Fits 2 gang

to 6 gang

SBLV1G Low voltage Horizontal or Vertical mount

SBLV2G Low voltage 2 gang